





### DESCRIPTION

The Court II is an up-down sconce that delivers 800 lumens of directional light. Linear slots in the tubular shade allows for light to escape from within – bouncing against the wall from the back while revealing a glowing line through the front. Court II is Wet Rated for both indoor and outdoor use.

## MATERIALS

Brass, Glass, Wood

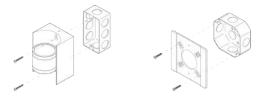
# METAL FINISHES

Available in All Standard Metal Finishes

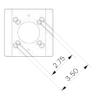
### WOOD FINISHES

Available in All Standard Wood Finishes

#### MOUNTING HARDWARE DIAGRAM







## MOUNTING

WEIGHT

Single Gang J-Box. Adapters available 6 lb

### LAMPING

Integrated AC LED Module

# LAMP QUANTITY

1

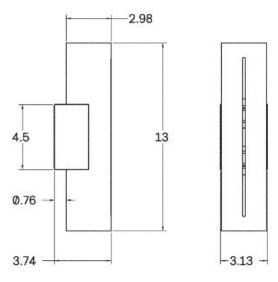
### **BRIGHTNESS**

800 Lumens

### DIMMING

LED+

#### DIMENSIONAL DRAWING



### CERTIFICATIONS



CE, Damp Locations, Outdoor and Wet Locations, UL and cUL Certified